# We All Count!



## Workforce Census 2020 Organizational Results

A snapshot of our workforce. To view the full report visit: peelregionca.sharepoint.com/sites/I6/SitePages/We-All-Count!-Peel-Workforce-Census-2020.aspx

of Peel's population were born outside of Canada (2016 Stats Can)

of Survey respondents were born outside of Canada



11% of survey respondents identify as LGBTQ2S+\*

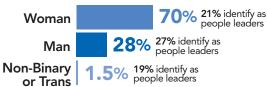
73% of survey respondents are caregivers\*\*

8% of survey respondents identify as having a disability

#### **Top 5 Belief Systems**

Christian 48%
No religion 14%
Spiritual 7%
Hindu 5%
Agnostic 4%
Sikh 4%
Muslim (Islam) 4%

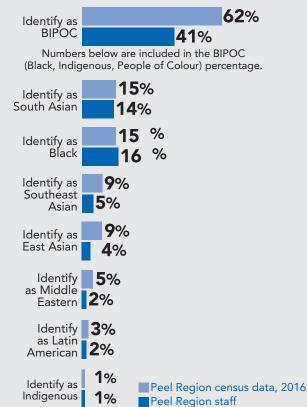
#### **Gender Identity**



#### **Age Bracket**

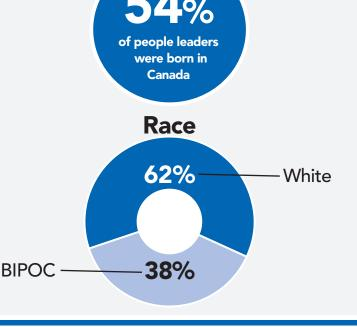
21 - 30	12%	
31 - 40	26%	
41 - 50	30	<b>)</b> %
51+	27%	
		•

# Here's how our data compares with the population demographics of Peel region



### **People Leaders**

Information pertains to those respondents who identified as People Leaders.



<sup>\*</sup> LGBTQ2S+ - Lesbian, gay, bisexual, transgender, queer, two-spirit and other identities along the gender spectrum.

<sup>\*\*</sup> Caregiver refers to an individual's personal status as having dependents. Dependents include child(ren), person(s) with disability and/or elderly person(s).