

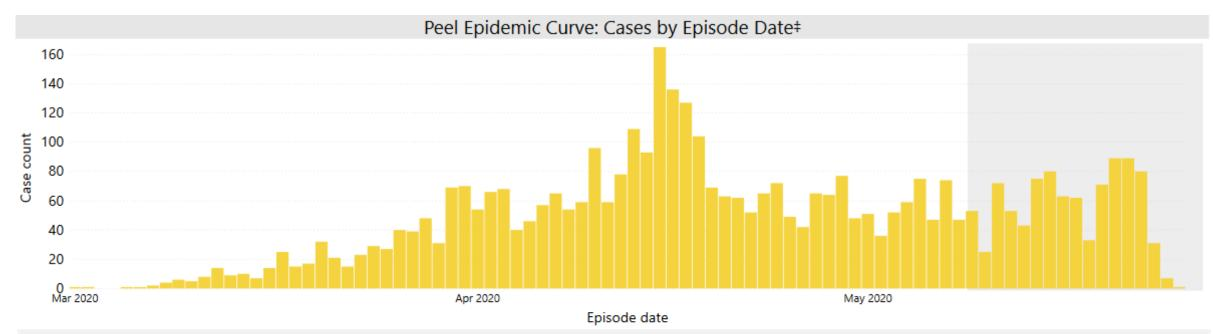
Responding to the COVID-19 outbreak in Peel region: Core indicators to guide reopening

Dr. Lawrence Loh, Interim Medical Officer of Health

Regional Council

Thursday, May 28, 2020





+ Episode Date is the earliest date of symptom onset, laboratory testing, and reporting dates. The episode date shows a more accurate picture of the progression of the epidemic over time. Caution is needed when interpreting the most recent results because there is a one-two week lag from when individuals get sick to when cases are reported to Public Health, shown in the shaded grey area.

We have seen a decline since the peak in mid-April, but we continue to see new cases

Criteria within Ontario's Framework for Reopening



Are we seeing consistent decreases in the number of new cases, new cases in hospitals, and cases that can't be traced to a source?



Is there sufficient acute and critical care capacity, access to ventilators, and ongoing availability of PPE?



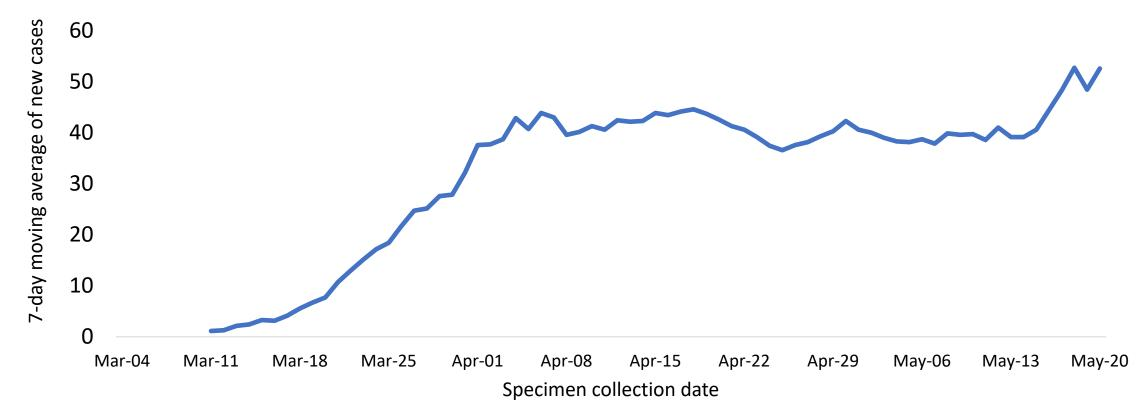
Can we reach newly reported cases and their close contacts quickly to break chains of transmission?



Is there sufficient laboratory testing to ensure a resurgence in cases is identified quickly?

Virus Spread and Containment

7-day moving average of new non-institutional COVID-19 Peel cases

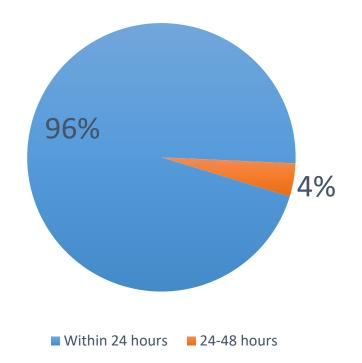


Data source: Ontario Ministry of Health, integrated Public Health Information System (iPHIS) database, extracted by Region of Peel – Public Health

Public Health System Capacity

Public health capacity to provide timely case isolation and contact identification within 24 hours

Time frame for per cent of COVID-19 cases reached (May 13-22)



Data source: Ontario Ministry of Health, integrated Public Health Information System (iPHIS) database, extracted by Region of Peel – Public Health

Summary Status for Peel



average of non institutional COVID-19 cases

Status: Peel has seen an increase in this indicator



Goal: 15% of acute care beds available

Status: 15% of acute care beds available



system capacity

Incidence tracking capacity

Goal: > 90% of confirmed/ probable cases reached in 24 hours

Status: >90% confirmed/probable cases reached in 24 hours

Goal: Less than 10% positivity

Status: Less than 10% positivity



- Enhanced testing approaches
- Addressing sources of transmission in Peel
 - Large workplace clusters
 - Ongoing spread within large households
 - Long-term care home outbreak cases

Questions